JINDAL ADARSH GRAMYA BHARTI HR. SEC. SCHOOL, KIRODIMAL NAGAR CLASS – L.KG.

English -: Write alphabets from A to Z(3 times in copy)
Writing skill book -: page no.8 to 23(write only capital letters)

Hindi: अ से अ: तक स्वर माला लिखिए (3 times in copy) क से ञतक व्यंजन माला लिखिए (3 times in copy) शब्द लेखन पुस्तक – Page no- 2 to 6


Maths -: Write the numbers from 1 to 40 (3 times in copy)
Mathematics skill book -: page no – 8, 5,46,47,53,54,55,56

Evs-: My self, My family, My body parts. (Solve the Worksheets attached)

Rhymes – Learn Teddy bear, Baa - baa black sheep ,सर्वरा नन्हीं परी

Drawing -: page no -: 5,6,7

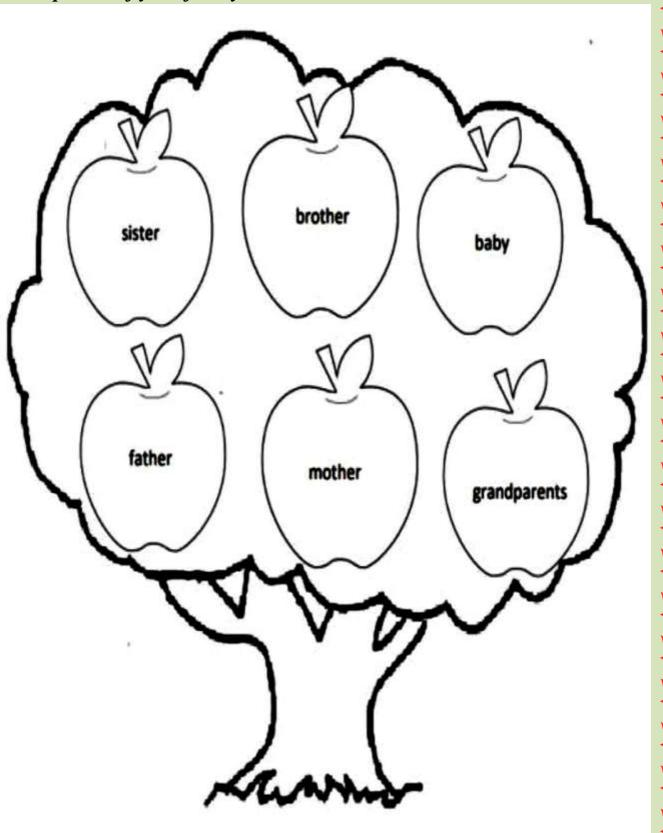
Drawing copy -: Make any five animals using your Hand Print.




My	My Self (Conversation) Read and learn. name is			
My father's name is				
	mother's name is(Boy / Girl)			
I Sti	udy in class			
I an	n years old.			
COI	My Body Parts MPLETE THE FACE			
	along the dotted lines to get separate pictures of the lips, the nose, the ears and			
the d	eyes. Help your child to glue the parts of the face and name them.			
	/2			
	9			
	4			
	4 7			
	1 (
	··· + · · ·			
	(C) (C)			

MY FAMILY TREE


Paste photos of your family members in tree.





- Draw I hay bale on top of the other hay bale.
- 2. Cross out 3+4 pumpkins.
- 3.Color the scarecrow's hat brown.
- Color his shirt red.
- 4. Underline 3 pumpkins.
- Color one hay bale yellow. Color the other bale orange.

- 6. Color the wagon red.
- 7. Write the words FALL FUN in the sky.
- 8. Color the two pumpkins in the wagon orange.
- Write your initials above the fence.
- 10. Draw I pumpkin beside the wagon




- 2. Color the dinosaur < green].
- 3. Draw eyebrows on the sun's face.
- 4. Color the sun < red
- 5. Draw a bird in the sky.

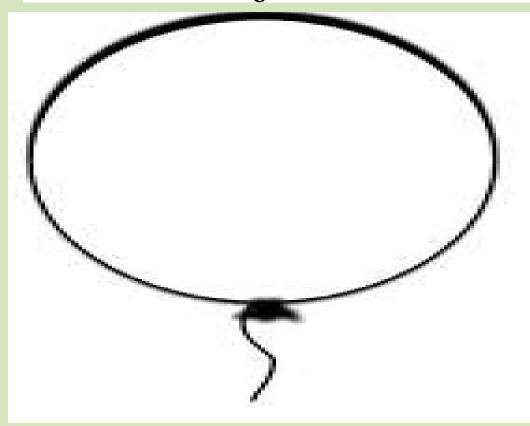
- 8. Write your name below the dinosaur.
- 9. Color the rocks (gray).
- 10. Color the ground (brown)

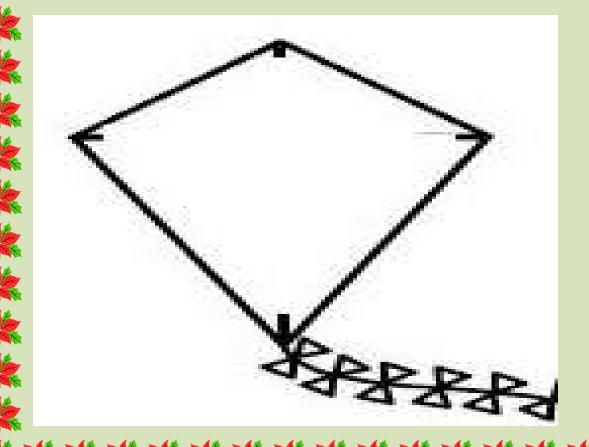
Make your own alphabet tree.






नीचे दिए गए स्वरों को गुब्बारे में एव व्यंजनो को पतंग में लिखिए






अ ई ए ओ छ झ ख







Activity

DATE	DAY	ACTIVITY	REMARK
05.05.2025	MONDAY	Any Physical Exercise	Send video (Maximum 45 sec.) in Class whatsapp group before 04:00 pm.
10.05.2025 ONLINE CLASS	SATURDAY	Mother's Day Celebration	 Card making for mother. Say 5 words about your mother (send a video in the class group)
15.05.2025	THURSDAY	Cleanly Habits	Collect, show & tell names of any 5 items which helps to clean your body. (Make a video and send it in class group)
20.05.2025	TUESDAY	Turtle Day	Draw a turtle on your drawing copy & send photo
24.05.2025 ONLINE CLASS	SATURDAY	Lemonade making	Making lemonade or any fruit juice.
04.06.2025	WEDNESDAY	Environment day	 Draw 5 trees in your drawing copy Make a video of watering plants and send it in class group.
10.06.2025 ONLINE CLASS	TUESDAY	General Interaction	
12.06.2025	THURSDAY	Doll Day	Make a doll using different shapes from craft paper
14.06.2025	SATURDAY	Father's Day Celebration	Sing a song for father (Make a video and send it in class group)

NOTE :-

- 1. All the parents are requested to install or update zoom workplace app for online interaction classes.
- 2. Timing for online classes will be 10:00 a.m. to 11:00 a.m.
- 3. Learn conversation My Self within 1st Sunday, every Monday you will get a new topic to learn.
- 4. This will increase your skill of speaking.
- 5. In online class we will ask for the same.
- 6. Every Monday you will also get 7 set of questions for G.K.